

MOUNTAIN BROOK CITY

SCHOOL SYSTEM SNAPSHOT: 2020 EDITION* 32 Vine Street | Mountain Brook, AL 35213 | (205) 871-4608, Ext. 7803

Superintendent Board Members Richard C. Barlow

Nicky Barnes, Thomas G. Luckie, Jeffrey Brewer, Jenifer Kimbrough, Bradley Sklar

By the Numbers

	Schools ¹	6
1	Students/ADM ²	4,317
1/4	Free & Reduced Lunch	0%
	Community Eligibility Program	0%
	Number of Route Buses ³ State-Funded Buses ⁴	2 0%
	Students Bused	4
Å	Full-Time Employees Teachers Principals/	599 353
	Assistant Principals	16
	Counselors	12
	Librarians	8
	Other Certified Employees	17
	Support Personnel	193

¹ Schools with enrollment, including Alternative and Career Technical Education



\$4,607,515

Cost of One Month's Operation 5

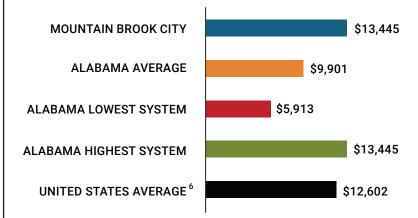


3.30

Number of Months Reserve Balance

Compare Your School System

Total Per-Pupil Expenditures (PPE)



Mountain Brook City

Per Pupil Expenditures

Federal PPE Rank ______137

State PPE Rank ______132

Local PPE Rank ______1



Per Pupil Expenditures among 137 systems

OVERALL SYSTEM RANK

² Average Daily Membership

³ Data collected in FY16 and used for FY18 funding

 $^{^{\}rm 4}$ Percent of school system bus fleet renewal eligible for state funding

 $^{^{\}rm 5}$ Calculation excludes Transportation Fleet Renewal and Public School Fund Capital Outlay

 $^{^{\}rm 6}$ 2017-2018 NEA Rankings of the States

School System Revenue

How was your school system funded?1

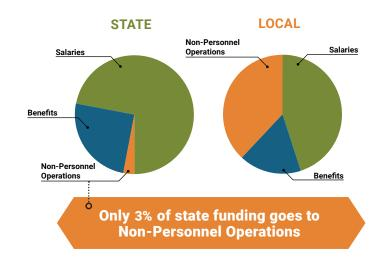


School System Spending

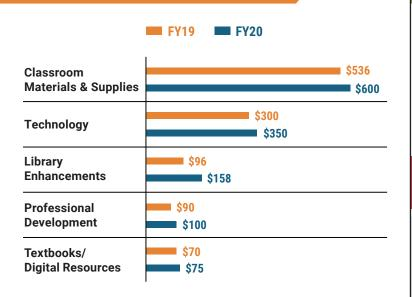
How did your school system spend state & local dollars?

	STATE SPENDING ^{2,3}	LOCAL SPENDING ²
Salaries	\$18,337,723	\$14,946,899
Benefits	\$6,484,128	\$5,641,078
Non-Personnel Operations	\$661,395	\$12,675,431
TOTAL	\$25,483,245	\$33,263,408

Revenues and expenditures may contain nominal variances



Instructional Support



Educational Advancement & Technology Fund



⁴These one-time supplemental funds may be used for repairs and deferred maintenance, classroom instructional supplies, insurance for facilities, transportation, technology and school safety measures.

System Debt

TOTAL DEBT⁵ **DEBT PER STUDENT** \$9,981,695 \$2,312

⁵The debt totals in system audit reports may differ due to audit adjustments



Sally Smith, J.D. **Executive Director**

Lissa Tucker, J.D. Director of Government Relations 43 South Jackson Street Montgomery, Alabama 36104

1-800-562-0601 | AlabamaSchoolBoards.org



² Does not include debt service or capital outlay

³ Includes 10-mill match